

# Warewashing Undercounter WSC, double skin, continuous water softener, drain pump & rinse aid dispenser, 720d/h

ITEM #
MODEL #
MODEL #
NAME #
SIS #
AIA#



502709 (ELAI3WP)

Undercounter Dishwasher with WASH-SAFE CONTROL, double skin, built-in continuous water softener, drain pump and rinse aid dispenser, 3 phase, 720d/h

# **Short Form Specification**

## Item No.

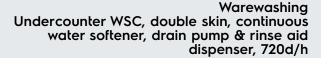
Unit shall be Electrolux Professional green&clean undercounter dishwasher type hot water rinsing using rack dimension of 500\*500mm with WASH SAFE CONTROL. Electrical characteristics to be 400 volts three phase 50Hz operation, convertible to single phase on-site. Washing performance is ensure by a powerful wash pump, large capacity wash tank, upper and lower revolving spray arms. Soft start wash pump to avoid accidental breakage of crystal wares. Constant rinse temperature and pressure guaranteed by built-in atmospheric boiler and rinse booster pump. Unit to feature "Wash-Safe Control" led light. Green light will indicate that all washed items have been properly rinsed. Uses 2.5 liters of clean water per final rinse. Three automatic cycles for different types of wares. Continuous water softener (CWS) to ensure complete and automatic regeneration of rinse water without pressure drop. Double skin insulated, counterbalance door. Double skin cabinet. Pressed wash tank with round corners, 304 AISI stainless steel construction to include door, external panels, frame, wash tank, tank fitlers, wash arms and rinse arms. Electronic control with temperature display. Automatic self-cleaning cycle. The unit shall include drain pump and rinse aid dispenser pump and is equipped with electric cable.

#### **Main Features**

- Incorporated Soft Start feature to offer additional protection to more delicate items.
- Washing system endowed with rotating washing arms, high powered wash pump and large capacity boiler for professional washing.
- 4 second (variable) pause after washing and before rinsing ensures that no drops of unclean water will fall on the clean items at the end of the rinsing cycle.
- Fully automatic self-cleaning cycle avoids the risk of bacteria proliferation.
- Simple control panel with digital display allows onsite personalization of washing and rinsing cycle times and temperatures as well as precise rinse aid and detergent quantities to suit customer's needs.
- Simple service from the front.
- IPx4 water protection.
- Built-in rinse aid dispenser with automatic initial and continuous cycle loading for perfect result while minimizing service and maintenance needs.
- Digital read-out keeps operator informed as to temperatures.
- State-of-the-art electronic controls with built-in programming, self-diagnostics for serviceability and automatic interior self-cleaning cycle.
- Unique temperature interlock guarantees required temperatures in both the wash and final rinse in case of emergency cold water feeding.
- Constant temperature of 84 °C thoughout the rinsing cycle regardless of the network's water pressure and temperature.
- Double skinned insulated wall ensures a low noise level and a reduction in heat loss from the machine.
- Green light of "WASH SAFE CONTROL" confirms that items have been rinsed properly.
- High efficiency air gap (class A) in water inlet circuit to avoid water being siphoned back into the network as a result of a sudden drop in main pressures.
- Low noise level.
- Three phase or single phase electrical connection, convertible on-site.
- Washing capacity of 40 baskets or 720 dishes per hour.
- Slanted wash arms to avoid detergent-filled wash water dropping on clean dishes after the rinsing phase, thus guaranteeing ideal washing results.
- Built-in atmospheric boiler sized to raise incoming water to 84 °C minimum for sanitizing rinse. No external booster is required.
- Solid double skinned counter-balance door with hurt-free handle fully in stainless steel.
- An effective rinse system uses only 2,5 litres of clean hot water per basket for lower running costs.
- Continuous water softener (CWS) to ensure complete and automatic regeneration of rinse water without pressure drop.
- Front loading of regeneration salt: 2 resin containers alternate for non-stop washing.

#### APPROVAL:







# Construction

- Unit to feature smooth surfaces to facilitate cleaning.
- 304 stainless steel boiler with higher welding protection to increase resistance to corrosion.
- PVC water supply hose with metal connections resistant to high water pressure.
- Completely closed on the back by a cover plate.
- Element protection from dry fire and low water.
- Interchangeable wash/rinse arms screw out for simple clean up.
- The boiler drain facilitates the evacuation of stagnant water after long periods of inactivity to ensure a higher level of hygiene.
- Incorporated drain pump to control water level in wash tank draining.
- Large deep drawn wash tank and internal wash area with round corners and no pipes to avoid dirt built-up.
- Revolving Stainless steel wash/rinse arms above and below the basket.
- Unit to include drain pump and rinse aid dispenser pump.
- Large tank filter collects the soil to keep the wash water clean for a longer time and have better washing performance.
- Front panel, door, wash tank, tank filters, wash arms and rinse arms made in heavy duty anti-corrosive 304 AISI stainless steel.

# Sustainability



- Pre-arranged to accept external dispensers.
- Pre-arrangement for HACCP system implementation and Energy Management device.

# **Included Accessories**

•	2 of Yellow cutlery container	PNC 864242
•	1 of Basket for 18 dinner plates -	PNC 867002
	yellow	
•	1 of Basket for 48 small cups or 24	PNC 867007
	cups - blue	

### Ontional Accessories

Optional Accessories		
• Stand for undercounter dishwasher	PNC 860418	
<ul> <li>External detergent level probe kit</li> </ul>	PNC 864004	
<ul> <li>External rinse aid level probe kit</li> </ul>	PNC 864005	
<ul> <li>Kit 4 castors for double skin undercounter dishwashers</li> </ul>	PNC 864008	
<ul> <li>Kit 4 flanged feet for undecounter dishwashers</li> </ul>	PNC 864009	
<ul> <li>Stainless steel inlet hose kit</li> </ul>	PNC 864016	
<ul> <li>Kit to measure total and partial water hardness</li> </ul>	PNC 864050	
<ul> <li>Detergent dosing kit</li> </ul>	PNC 864218	
<ul> <li>Yellow cutlery container</li> </ul>	PNC 864242	
<ul> <li>Filter for total demineralization</li> </ul>	PNC 864367	
<ul> <li>Pressure reducer for single tank dishwasher</li> </ul>	PNC 864461	
<ul> <li>Half size basket universal</li> </ul>	PNC 864527	
<ul> <li>Half size basket for plates</li> </ul>	PNC 864528	
<ul> <li>Half size basket for glasses</li> </ul>	PNC 864529	
<ul> <li>Kit 4 plastic boxes for cutlery - yellow</li> </ul>	PNC 865574	
• Basket for 18 dinner plates - yellow	PNC 867002	

•	Basket for 5 trays 530x325 mm - red, for undercounter (top level), utensil dishwashers, hood type, rack type	PNC	867006	
•	Basket for 48 small cups or 24 cups - blue	PNC	867007	
•	Wire basket for 12 plates up to 320 mm	PNC	867014	
•	Cover rack for small and light items (500x500 baskets)	PNC	867016	
•	Basket for long stem wine glasses	PNC	867019	
•	Basket for 16 vertical glasses (h 70 mm - diam 100 mm) - blue	PNC	867023	
•	Basket semi-professional 500x500x190mm	PNC	867024	





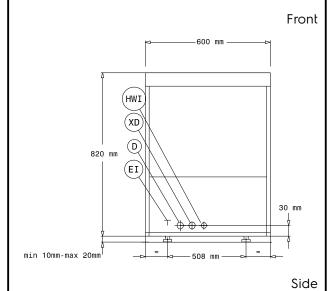


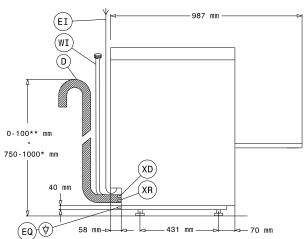












ΕI Electrical inlet (power) EO **Electrical Outlet** 

HWI Hot water inlet Rinse aid connection

> Top 403 mm -379 mm 32 mm (EQ)(HWI (D)(XD)

# **Electric**

Supply voltage:

502709 (ELAI3WP) 400 V/3N ph/50 Hz 230V 3~; 230V 1N~ Convertible to:

Default Installed Power: 5.35 kW Boiler heating elements: 4,5 kW Tank heating elements: 2 kW Wash pump size: 0.736 kW

#### Water:

Pressure, bar min/max: 0.5-7 bar Drain line size: 20.5mm

7 - 102 psi (0.5 - 7 bar) Inlet Water supply pressure:

Washing tank capacity (It): 23 Boiler Capacity (It): 12

# **Key Information:**

Baskets per hour\*: 40 Dishes per hour: 720

Working cycles time (sec.): 90/120/240 Wash temperature: 55-65°C Cell dimensions - width: 500 mm Cell dimensions - depth: 500 mm Cell dimensions - height: 335 mm Rinse temperature: 84 °C External dimensions, Width: 600 mm External dimensions, Depth: 615 mm

External dimensions, Height: Packaging size

(WxDxH):

740x670x1000 mm

820 mm

# Sustainability

Water supply temperature\*: 50 °C

Water consumption per cycle

2.5 Noise level: 61 dBA











